

INLINE

5000 SERIES 800 FREESTANDING/CURVED CONTROLLED AMBIENT

RANGE	INLINE 5000 SERIES				
TEMPERATURE	CONTROLLED AMBIENT				
MODEL	IN-5CA08-CU-TF-FS IN-5CA08-CU-SD-				
FRONT	CURVED/ TILT FRONT	CURVED/ SLIDING DOORS			
INSTALLATION	FREESTANDING				
REFRIGERATION	INTEGRAL, R513A				
HEIGHT	1443mm				
WIDTH	807mm				
DEPTH	789mm				

FEATURES

- 🝳 High energy efficiency: 0.35 kWh per hour (average)
- Maintains an average of +16°C +18°C core product temperature at Climate Class 3 25°C/60%RH with up to 120 door openings per hour
- Smart display with double-glazed glass encased in brushed stainless steel frame

Tilt Front or Sliding Doors Controlled Ambient Display

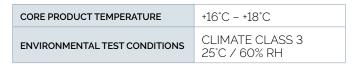
- Three tiltable, height-adjustable stainless steel shelves and base are full cabinet width to support maximum display capacity
- S0,000 hour LED lighting system at 2758 lumens per metre in cabinet top and to each shelf
- Unique shelf mounted ticket strip front and rear: 30mm

Operational Excellence

- Sliding doors (staff side) and tilt front or sliding doors options (customer side)
- $igodoldsymbol{Q}$ High internal humidity maintains and extends shelf life
- Constructed from stainless and mild steel with fully double-glazed, toughened safety glass for maximum energy efficiency, climate control and durability
- Configured with a pre-filter with regular cleaning by operations staff the life of the cabinet can be extended
- Auto Condensate Removal (ACR)
- FPG Freeflow air ventilation at rear eliminates the need for front ventilation panels
- · Designed to be installed into joinery

FOOD Standards Additional C C E EC MEPS

• Fitted with adjustable 150mm legs (+30mm adjustment)





Showing : Inline 5000 Series controlled ambient 800mm curved freestanding tilt front with integral refrigeration

OPTIONS & ACCESSORIES Contact a FPG Sales Representative for our full range, including:

contact a **FPG Sates Representative** for our full lange, includin

- Remote refrigeration with TX, EPR or Solenoid valves for connection
- Shelf trays: Toughened safety glass or mild steel. Colour and woodprint options available for steel shelf trays
- Angled base insert
- Branded decals
- Rear door or end glass mirror application
- Adjustable 100mm legs (+25mm adjustment), lockable castors or unidirectional rollers
- External stainless steel
 chassis surround
- Rear deck assemblies
- Thermal divider panels
 - Custom joinery solution



ASNZ

Please contact FPG to discuss your requirements for meeting country-specific standards.



INLINE

5000 SERIES 800 FREESTANDING/CURVED CONTROLLED AMBIENT

REFRIGERATION DATA

MODEL	CORE PRODUCT TEMPERATURE	ENVIRONMENTAL TEST CONDITIONS	REFRIGERATION	REFRIGERANT	CONDENSATE REMOVAL
IN-5CA08-CU-XX-FS	+16°C - +18°C	Climate Class 3 - 25°C / 60% RH	Integral	R513A	ACR

ELECTRICAL DATA

MODEL	VOLTAGE PHASE		E24H	kWh per hour	IP	MAINS		LED LIGHTING								
MODEL		PHASE	CURRENT	(kWh) (average) RAT	(kWh) (average	(kWh)	(average) RA	(average)	(average)	(average) R/	(average)	RATING	CONNECTION	CONNECTION PLUG ¹	HOURS	LUMENS
IN-5CA08-CU-XX-FS	220-240 V	Single	4.4 A	8.48	0.35	IP 22	3 metre, 3 core cable	10 amp, 3 pin plug	50,000	2758 per metre	Natural					

¹Please advise country to change plug specification.

CAPACITY, ACCESS & CONSTRUCTION

MODEL	DISPLAY AREA	LEVELS	ACCESS FRONT	ACCESS REAR	DOOR OPENINGS (a) +16°C - +18°C	CHASSIS CONSTRUCTION
IN-5CA08-CU-TF-FS	1.1 m ²	3 Shelves + Base	Tilt front	Sliding doors	120 per hour	Stainless 304 and mild steel
IN-5CA08-CU-SD-FS	1.1 m ²	3 Shelves + Base	Sliding doors	Sliding doors	120 per hour	Stainless 304 and mild steel

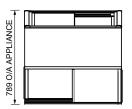
DIMENSIONS

	MODEL	H x W x D mm (Uncrated)	MASS (Uncrated)			
	IN-5CA08-CU-XX-FS	1443 × 807 × 789	125 kg			
Crated weights and dimensions vary. Please contact us for information on your shipment.						

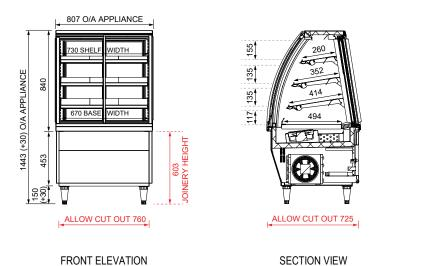
Installation note;

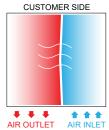
Model cutout dimensions: IN-5CA08-CU-XX-FS models require 760 x 725mm benchtop cutout. Joinery height 603mm (see product manual for installation guide). When installing this cabinet next to an adjacent Inline 5000 Series refrigerated cabinet, please install an Inline 5000 Series thermal divider panel (accessory) between them.

NOBSTRUCTED AIRFLOW MUST BE MAINTAINED TO ENSURE UNIT PERFORMANCE AND MAINTAIN WARRANTY.

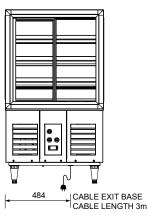








PLAN VIEW FREEFLOW AIR TECHNOLOGY



REAR ELEVATION

More information including technical data and installation guidelines is available from the Product Manual published on our website. In line with our policy to continually develop, improve and support our products, Future Products Group Ltd reserves the right to change specifications and design without notice.

Have a question? Please email us at sales@fpgworld.com or visit www.fpgworld.com for full contact details for your region.

FPGWORLD.COM

Worldwide