

INLINE

5000 SERIES 1200 FREESTANDING/CURVED REFRIGERATED

RANGE	INLINE 5000 SERIES			
TEMPERATURE	REFRIGERATED			
MODEL	IN-5C12-CU-TF-FS	IN-5C12-CU-SD-FS		
FRONT	CURVED/ TILT FRONT	CURVED/ SLIDING DOORS		
INSTALLATION	FREESTANDING			
REFRIGERATION	INTEGRAL, R513A			
HEIGHT	1443mm			
WIDTH	1207mm			
DEPTH	789mm			

CORE PRODUCT TEMPERATURE	+2°C - +4°C	
ENVIRONMENTAL TEST CONDITIONS	CLIMATE CLASS 3 25°C / 60% RH	
CABINET CLASSIFICATION	3M0	

ENERGY EFFICIENCY

N7 & AU

For Star Rating, please visit reg.energyrating.gov.au/comparator

FEATURES

- High energy efficiency: 0.41 kWh per hour (average)
- Maintains an average of +2°C +4°C core product temperature at Climate Class 3 25°C/60%RH with up to 120 door openings per hour
- Smart display with double-glazed glass encased in brushed stainless steel frame

Tilt Front or Sliding Doors Refrigerated Display

- Three tiltable, height-adjustable stainless steel shelves and base are full cabinet width to support maximum display capacity
- 50,000 hour LED lighting system at 2758 lumens per metre in cabinet top and to each shelf
 - Unique shelf mounted ticket strip front and rear: 30mm

Operational Excellence

- Sliding doors (staff side) and tilt front or sliding doors options (customer side)
- High internal humidity maintains and extends shelf life
- Onstructed from stainless and mild steel with fully double-glazed, toughened safety glass for maximum energy efficiency, climate control and durability
- Configured with a pre-filter with regular cleaning by operations staff the life of the cabinet can be extended
 - Auto Condensate Removal (ACR)
 - FPG Freeflow air ventilation at rear eliminates the need for front ventilation panels
- Designed to be installed into joinery
- · Fitted with adjustable 150mm legs (+30mm adjustment)



Showing: Inline 5000 Series refrigerated 1200mm curved freestanding tilt front with integral refrigeration

OPTIONS & ACCESSORIES

Contact a FPG Sales Representative for our full range, including:

- Remote refrigeration with TX, EPR or Solenoid valves for connection
- Shelf trays: Toughened safety glass or mild steel. Colour and woodprint options available for steel shelf trays
- Angled base insert
- Branded decals
- Rear door or end glass mirror application
- Adjustable 100mm legs (+25mm adjustment), lockable castors or unidirectional rollers
- External stainless steel chassis surround
- · Rear deck assemblies
- Thermal divider panels
- Custom joinery solution





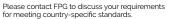














INLINE

5000 SERIES 1200 FREESTANDING/CURVED REFRIGERATED

REFRIGERATION DATA

MODEL	CORE PRODUCT TEMPERATURE	ENVIRONMENTAL TEST CONDITIONS	REFRIGERATION	REFRIGERANT	CONDENSATE REMOVAL
IN-5C12-CU-XX-FS	+2°C - +4°C	Climate Class 3 - 25°C / 60% RH	Integral	R513A	ACR

ELECTRICAL DATA

MODEL	VOLTAGE	PHASE	CURRENT	E24H	kWh per hour IP		MA	INS	LED LIGHTING		
MODEL	VOLIAGE	PHASE	CORREINI	(kWh)	(average)	RATING	CONNECTION	CONNECTION PLUG1	HOURS	LUMENS	COLOUR
IN-5C12-CU-XX-FS	220-240 V	Single	5.3 A	9.94	0.41	IP 22	3 metre, 3 core cable	10 amp, 3 pin plug	50,000	2758 per metre	Natural

¹Please advise country to change plug specification.

CAPACITY, ACCESS & CONSTRUCTION

MODEL	DISPLAY AREA	LEVELS	ACCESS FRONT	ACCESS REAR	DOOR OPENINGS	CHASSIS CONSTRUCTION
IN-5C12-CU-TF-FS	1.7 m ²	3 Shelves + Base	Tilt front	Sliding doors	120 per hour	Stainless 304 and mild steel
IN-5C12-CU-SD-FS	1.7 m ²	3 Shelves + Base	Sliding doors	Sliding doors	120 per hour	Stainless 304 and mild steel

DIMENSIONS

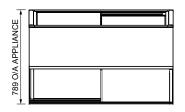
MODEL	H x W x D mm (Uncrated)	MASS (Uncrated)		
IN-5C12-CU-XX-FS	1443 x 1207 x 789	183 kg		

Crated weights and dimensions vary. Please contact us for information on your shipment.

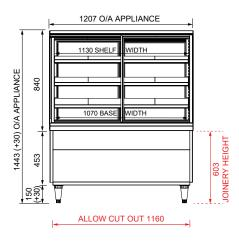
Installation note:

 $Model \ cutout \ dimensions: IN-5C12-CU-XX-FS \ models \ require 1160 \times 725 mm \ benchtop \ cutout. Joinery height 603 mm (see product manual for installation guide). When installing this cabinet next to an adjacent Inline 5000 Series refrigerated, controlled ambient or ambient cabinet, please install an Inline 5000 Series thermal divider panel (accessory) between them.$

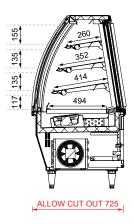
UNOBSTRUCTED AIRFLOW MUST BE MAINTAINED TO ENSURE UNIT PERFORMANCE AND MAINTAIN WARRANTY.



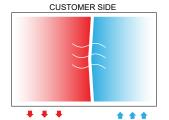
PLAN VIEW



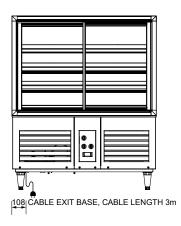
FRONT ELEVATION



SECTION VIEW



PLAN VIEW
FREEFLOW AIR TECHNOLOGY



REAR ELEVATION

More information including technical data and installation guidelines is available from the Product Manual published on our website.

In line with our policy to continually develop, improve and support our products, Future Products Group Ltd reserves the right to change specifications and design without notice.





