

INLINE

5000 SERIES 800 FREESTANDING/SQUARE REFRIGERATED

RANGE	INLINE 5000 SERIES				
TEMPERATURE	REFRIGERATED				
MODEL	IN-5C08-SQ-FF-FS	IN-5C08-SQ-SD-FS			
FRONT	SQUARE/ FIXED FRONT	SQUARE/ SLIDING DOORS			
INSTALLATION	FREESTANDING				
REFRIGERATION	INTEGRAL, R513A				
HEIGHT	1443mm				
WIDTH	807mm				
DEPTH	770mm				

FEATURES

- 🝳 High energy efficiency: 0.35 kWh per hour (average)
- Maintains an average of +2°C +4°C core product temperature at Climate Class 3 25°C/60%RH with up to 120 door openings per hour
- Smart display with double-glazed glass finished with a black trim

Fixed Front or Sliding Doors Refrigerated Display

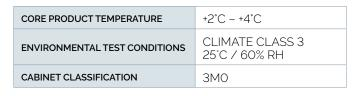
- Three tiltable, height-adjustable stainless steel shelves and base are full cabinet width to support maximum display capacity
- 50,000 hour LED lighting system at 2758 lumens per metre in cabinet top and to each shelf
- Unique shelf mounted ticket strip front and rear: 30mm

Operational Excellence

- Sliding doors (staff side) and fixed front or sliding doors options (customer side)
- $igodoldsymbol{Q}$ High internal humidity maintains and extends shelf life
- Constructed from stainless and mild steel with fully double-glazed, toughened safety glass for maximum energy efficiency, climate control and durability
- Configured with a pre-filter with regular cleaning by operations staff the life of the cabinet can be extended
- Auto Condensate Removal (ACR)
- FPG Freeflow air ventilation at rear eliminates the need for front ventilation panels

Ø

- · Designed to be installed into joinery
- Fitted with adjustable 150mm legs (+30mm adjustment)



ENERGY EFFICIENCY

NZ & AU For Star Rating, please visit **reg.energyrating.gov.au/comparator**



Showing : Inline 5000 Series refrigerated 800mm square freestanding fixed front with integral refrigeration

OPTIONS & ACCESSORIES

Contact a FPG Sales Representative for our full range, including:

- Remote refrigeration with TX, EPR or Solenoid valves for connection
- Front access: Tilt front option
- Shelf trays: Toughened safety glass or mild steel. Colour and woodprint options available for steel shelf trays
- Angled base insert
- Branded decals

- Rear door or end glass
 mirror application
- Adjustable 100mm legs (+25mm adjustment), lockable castors or unidirectional rollers
- External stainless steel
 chassis surround
- Rear deck assemblies
- Thermal divider panels
- Custom joinery solution





INLINE

5000 SERIES 800 FREESTANDING/SQUARE REFRIGERATED

REFRIGERATION DATA

MODEL CORE PROD	UCT TEMPERATURE ENVIRONMEN	ITAL TEST CONDITIONS REFRIGER	RATION REFRIGERA	ANT CONDENSATE REMOVAL
IN-5C08-SQ-XX-FS +2°C - +4°C	Climate Class 3	3 - 25°C / 60% RH Integral	R513A	ACR

ELECTRICAL DATA

MODEL			E24H	E24H kWh per hour		MA	AINS		LED LIGHTING		
MODEL	VOLTAGE	PHASE	CURRENT	(kWh) (ave	(average) RATI	RATING	CONNECTION	CONNECTION PLUG ¹	HOURS	LUMENS	COLOUR
IN-5C08-SQ-XX-FS	220-240 V	Single	4.4 A	8.48	0.35	IP 22	3 metre, 3 core cable	10 amp, 3 pin plug	50,000	2758 per metre	Natural

¹Please advise country to change plug specification.

CAPACITY, ACCESS & CONSTRUCTION

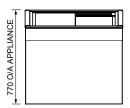
MODEL	DISPLAY AREA	LEVELS	ACCESS FRONT	ACCESS REAR	DOOR OPENINGS (a) +2°C - +4°C	CHASSIS CONSTRUCTION
IN-5C08-SQ-FF-FS	1.2 m ²	3 Shelves + Base	Fixed front	Sliding doors	120 per hour	Stainless 304 and mild steel
IN-5C08-SQ-SD-FS	1.2 m ²	3 Shelves + Base	Sliding doors	Sliding doors	120 per hour	Stainless 304 and mild steel

DIMENSIONS

	MODEL	H x W x D mm (Uncrated)	MASS (Uncrated)			
	IN-5C08-SQ-XX-FS	1443 x 807 x 770	125 kg			
Crated weights and dimensions vary. Please contact us for information on your shipment.						

Installation note;

Model cutout dimensions: IN-5C08-SQ-XX-FS models require 760 x 725mm benchtop cutout. Joinery height 603mm (see product manual for installation guide). When installing this cabinet next to an adjacent Inline 5000 Series refrigerated, controlled ambient or ambient cabinet, please install an Inline 5000 Series thermal divider panel (accessory) between them. UNOBSTRUCTED AIRFLOW MUST BE MAINTAINED TO ENSURE UNIT PERFORMANCE AND MAINTAIN WARRANTY.



PLAN VIEW

807 O/A APPLIANCE

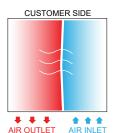
FRONT ELEVATION

0 SHELF WI

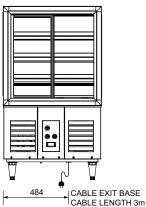
1443 (+30) O/A APPLIANCE

840

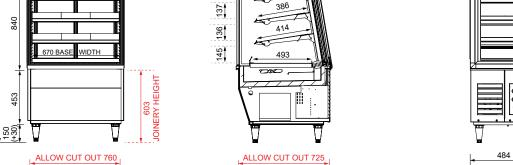
453



PLAN VIEW FREEFLOW AIR TECHNOLOGY



REAR ELEVATION



35

SECTION VIEW

More information including technical data and installation guidelines is available from the Product Manual published on our website. In line with our policy to continually develop, improve and support our products, Future Products Group Ltd reserves the right to change specifications and design without notice.

Have a question? Please email us at sales@fpgworld.com or visit www.fpgworld.com for full contact details for your region.



FPGWORLD.COM