

INLINE

5000 SERIES 800 **CURVED/OPEN FRONT** REFRIGERATED

RANGE	INLINE 5000 SERIES			
TEMPERATURE	REFRIGERATED			
MODEL	IN-5C08-CU-OF-FS			
FRONT	CURVED/OPEN FRONT			
INSTALLATION	FREESTANDING			
REFRIGERATION	INTEGRAL, R449A			
HEIGHT	1443mm			
WIDTH	807mm			
DEPTH	789mm			

CORE PRODUCT TEMPERATURE	+2°C – +4°C	
ENVIRONMENTAL TEST CONDITIONS	CLIMATE CLASS 3 25°C / 60% RH	
CABINET CLASSIFICATION	3M1	

ENERGY EFFICIENCY

N7 & AU

For Star Rating, please visit reg.energyrating.gov.au/comparator

FEATURES

- High energy efficiency: 1.0 kWh per hour (average)
- Maintains an average of +2°C +4°C core product temperature at Climate Class 3 25°C/60%RH
- Smart open front display with double-glazed glass encased in brushed stainless steel frame

Open Front Refrigerated Display

- Three tiltable, height-adjustable stainless steel shelves and base are full cabinet width to support maximum display capacity
- 50,000 hour LED lighting system at 2758 lumens per metre in cabinet top and to each shelf
- Unique shelf mounted ticket strip front and rear: 30mm

Operational Excellence

- Sliding doors (staff side) and open front (customer side)
- Constructed from stainless and mild steel with fully double-glazed, toughened safety glass for maximum energy efficiency and durability
- Configured with a pre-filter with regular cleaning by operations staff the life of the cabinet can be extended
- Auto Condensate Removal (ACR)
- FPG Freeflow air ventilation at rear eliminates the need for front ventilation panels
- · Designed to be installed into joinery
- · Fitted with adjustable 150mm legs (+30mm adjustment)



Showing: Inline 5000 Series refrigerated 800mm curved freestanding open front with integral refrigeration

OPTIONS & ACCESSORIES

Contact a FPG Sales Representative for our full range, including:

- Remote refrigeration with TX, EPR or Solenoid valves for connection
- Shelf trays: Toughened safety glass or mild steel. Colour and woodprint options available for steel shelf trays
- Angled base insert
- Branded decals
- Rear door or end glass mirror application
- Adjustable 100mm legs (+25mm adjustment), lockable castors or unidirectional rollers
- · External stainless steel chassis surround
- · Rear deck assemblies
- · Thermal divider panels
- · Custom joinery solution





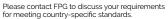














INLINE

5000 SERIES 800 **CURVED/OPEN FRONT** REFRIGERATED

REFRIGERATION DATA

MODEL	CORE PRODUCT TEMPERATURE	ENVIRONMENTAL TEST CONDITIONS	REFRIGERATION	REFRIGERANT	CONDENSATE REMOVAL
IN-5C08-CU-OF-FS	+2°C - +4°C	Climate Class 3 - 25°C / 60% RH	Integral	R449A	ACR

ELECTRICAL DATA

MODEL	VOLTAGE PI	PHASE	VOLTAGE BUAGE	ACE DUACE	DUAGE	DUAGE	DUAGE	DUAGE CUIDDENT	CURRENT !	E24H kWh per hou	E24H kWh per hour	24H kWh per hour IP		E24H kWh per hour		kWh per hour	MA	INS		LED LIGHTING	à
MODEL			CORREINI	(kWh)	(average) RATING	CONNECTION	CONNECTION PLUG1	HOURS	LUMENS	COLOUR											
IN-5C08-CU-OF-FS	220-240 V	Single	6.8 A	24.0	1.0	IP 22	3 metre, 3 core cable	10 amp, 3 pin plug	50,000	2758 per metre	Natural										

¹Please advise country to change plug specification.

CAPACITY, ACCESS & CONSTRUCTION

MODEL	DISPLAY AREA	LEVELS	ACCESS FRONT	ACCESS REAR	CHASSIS CONSTRUCTION
IN-5C08-CU-OF-FS	1.1 m ²	3 Shelves + Base	Open front	Sliding doors	Stainless 304 and mild steel

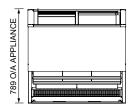
DIMENSIONS

MODEL	H x W x D mm (Uncrated)	MASS (Uncrated)
IN-5C08-CU-OF-FS	1443 x 807 x 789	164 kg

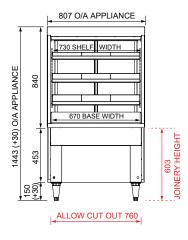
Crated weights and dimensions vary. Please contact us for information on your shipment.

Model cutout dimensions: IN-5C08-CU-OF-FS models require 760 x 725mm benchtop cutout. Joinery height 603mm (see product manual for installation guide). When installing this cabinet next to an adjacent Inline 5000 Series refrigerated, controlled ambient or ambient cabinet, please install an Inline 5000 Series thermal divider panel (accessory) between them.

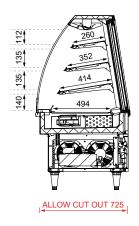
UNORSTRUCTED AIRELOW MUST BE MAINTAINED TO ENSURE UNIT PERFORMANCE AND MAINTAIN WARRANTY



PLAN VIEW



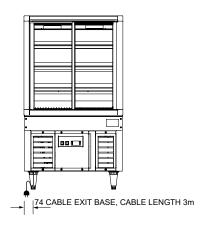
FRONT ELEVATION



PLAN VIEW

CUSTOMER SIDE

FREEFLOW AIR TECHNOLOGY



SECTION VIEW

REAR ELEVATION

More information including technical data and installation guidelines is available from the Product Manual published on our website.

In line with our policy to continually develop, improve and support our products, Future Products Group Ltd reserves the right to change specifications and design without notice.

Have a question? Please email us at sales@fpgworld.com or visit www.fpgworld.com for full contact details for your region.



