

INLINE

4000 SERIES 1200 FREESTANDING/SQUARE **HEATED**

RANGE	INLINE 4000 SERIES			
TEMPERATURE	HEATED			
MODEL	IN-4H12-SQ-FF-FS IN-4H12-SQ-SD-FS			
FRONT	SQUARE/ FIXED FRONT SLIDING DOORS			
INSTALLATION	FREESTANDING			
HEIGHT	1405mm			
WIDTH	1203mm			
DEPTH	778mm			

TEMPERATURE RANGE	+55°C – +95°C	
RECOMMENDED CORE PRODUCT TEMPERATURE	+65°C - +80°C	
ENVIRONMENTAL TEST CONDITIONS	22°C / 65% RH	

FEATURES

- High energy efficiency: 1.66 kWh per hour (average)
- Cabinet operating temperature range +55°C +95°C Recommended core product temperature +65°C - +80°C
- Smart display with toughened safety glass encased in brushed stainless steel frame

Fixed Front or Sliding Doors Heated Display

- Three tiltable, height-adjustable stainless steel wire rack shelves are full cabinet width to support maximum display capacity
- 25,000 hour LED lighting system at 2758 lumens per metre in cabinet top and shelves
- Unique shelf mounted ticket strip front and rear: 30mm
- Integrated ambient rear storage area

Showing: Inline 4000 Series heated 1200mm square freestanding with fixed front

Operational Excellence

- Sliding doors (staff side) and fixed front or sliding doors options (customer side)
- Constructed from stainless and mild steel with toughened safety glass and double-glazed end panels for maximum energy efficiency, climate control and durability
- Low wattage density element provides even temperature distribution
- Fitted with adjustable 150mm legs (+30mm adjustment)

OPTIONS & ACCESSORIES

Contact a FPG Sales Representative for our full range, including:

- Shelf trays: Toughened safety glass, stainless or mild steel. Colour and woodprint options available for steel shelf trays
- Stainless steel product trays with sides
- Stainless steel pie chutes
- Additional shelf
- Ticket strip to base: 30mm
- Branded decals

- Rear door or end glass mirror application
- Adjustable 100mm legs (+25mm adjustment), lockable castors or unidirectional rollers
- Forward-facing controls
- Chassis configured for joinery installation
- Rear deck assemblies
- Thermal divider panels
- Custom joinery solution

















INLINE

4000 SERIES 1200 FREESTANDING/SQUARE HEATED

HEATED DATA

MODEL	TEMPERATURE RANGE	RECOMMENDED CORE PRODUCT TEMPERATURE	ENVIRONMENTAL TEST CONDITIONS	HEATING
IN-4H12-SQ-XX-FS	+55°C - +95°C	+65°C - +80°C	22°C / 65% RH	Low wattage density element

ELECTRICAL DATA

MODEL	VOLTAGE	DULAGE	OUDDELIT	E24H	kWh per hour IP		MA	AINS	l	ED LIGHTIN	G
MODEL	VOLTAGE	PHASE	CURRENT	(kWh)	(average) RATING	CONNECTION	CONNECTION PLUG ¹	HOURS	LUMENS	COLOUR	
IN-4H12-SQ-XX-FS	220-240 V	Single	7.2 A	39.8	1.66	IP 20	3 metre, 3 core cable	10 amp, 3 pin plug	25,000	2758 per metre	Natural

 $^{^{1}\!\}text{Please}$ advise country to change plug specification.

CAPACITY, ACCESS & CONSTRUCTION

MODEL	DISPLAY AREA	LEVELS	ACCESS FRONT	ACCESS REAR	CHASSIS CONSTRUCTION
IN-4H12-SQ-FF-FS	1.5 m ²	3 Shelves	Fixed front	Sliding doors	Stainless 304 and mild steel
IN-4H12-SQ-SD-FS	1.5 m ²	3 Shelves	Sliding doors	Sliding doors	Stainless 304 and mild steel

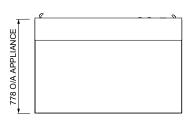
DIMENSIONS

MODEL	H x W x D mm (Uncrated)	MASS (Uncrated)	
IN-4H12-SQ-XX-FS	1405 x 1203 x 778	170 kg	

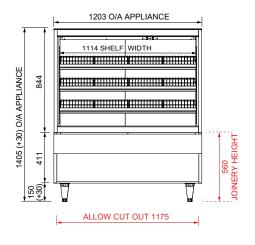
Crated weights and dimensions vary. Please contact us for information on your shipment.

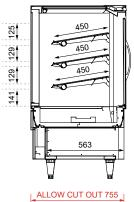
Installation note:

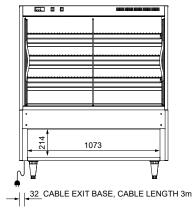
Model cutout dimensions: IN-4H12-SQ-XX-FS models require 1175 x 755mm benchtop cutout. Joinery height 560mm (see product manual for installation guide). Please contact FPG to configure this freestanding cabinet for joinery installation option.



PLAN VIEW







FRONT ELEVATION SECTION VIEW

REAR ELEVATION

More information including technical data and installation guidelines is available from the Product Manual published on our website.

In line with our policy to continually develop, improve and support our products, Future Products Group Ltd reserves the right to change specifications and design without notice.

Have a question? Please email us at sales@fpgworld.com or visit www.fpgworld.com for full contact details for your region.



