

INLINE

4000 SERIES 800 FREESTANDING/SQUARE **CONTROLLED AMBIENT**

RANGE	INLINE 4000 SERIES				
TEMPERATURE	CONTROLLED AMBIENT				
MODEL	IN-4CA08-SQ-FF-FS	IN-4CA08-SQ-SD-FS			
FRONT	SQUARE/ FIXED FRONT	SQUARE/ SLIDING DOORS			
INSTALLATION	FREESTANDING				
REFRIGERATION	INTEGRAL, R513A				
HEIGHT	1405mm				
WIDTH	803mm				
DEPTH	778mm				

CORE PRODUCT TEMPERATUR	CORE PRODUCT TEMPERATURE				
ENVIRONMENTAL TEST COND	ITIONS	CLIMATE CLASS 3 25°C / 60% RH			

FEATURES

- High energy efficiency: 0.40 kWh per hour (average)
- Maintains an average of +16°C +18°C core product temperature at Climate Class 3 25°C/60%RH with up to 85 door openings per hour
- Smart display with double-glazed glass encased in brushed stainless steel frame

Fixed Front or Sliding Doors Controlled Ambient Display

- Three tiltable, height-adjustable stainless steel shelves and base are full cabinet width to support maximum display capacity
- 50,000 hour LED lighting system at 2758 lumens per metre in cabinet top and to each shelf
- Unique shelf mounted ticket strip front and rear: 30mm

Showing: Inline 4000 Series controlled ambient 800mm square freestanding fixed front with integral refrigeration

Operational Excellence

- Sliding doors (staff side) and fixed front or sliding doors options (customer side)
- High internal humidity maintains and extends shelf life
- Constructed from stainless and mild steel with fully double-glazed, toughened safety glass for maximum energy efficiency, climate control and durability
- FPG Freeflow air ventilation at rear eliminates the need for front ventilation panels
- Fitted with adjustable 150mm legs (+30mm adjustment)

OPTIONS & ACCESSORIES

Contact a FPG Sales Representative for our full range, including:

- Remote refrigeration with TX, EPR or Solenoid valves for connection
- Shelf trays: Toughened safety glass or mild steel. Colour and woodprint options available for steel shelf trays
- Angled base insert
- Branded decals
- Rear door or end glass mirror application

- Auto Condensate Removal
- Adjustable 100mm legs (+25mm adjustment), lockable castors or unidirectional rollers
- · Forward-facing controls
- Chassis configured for joinery installation
- Rear deck assemblies
- Thermal divider panels
- Custom joinery solution




















INLINE

4000 SERIES 800 FREESTANDING/SQUARE CONTROLLED AMBIENT

REFRIGERATION DATA

MODEL	CORE PRODUCT TEMPERATURE	ENVIRONMENTAL TEST CONDITIONS	REFRIGERATION	REFRIGERANT	CONDENSATE REMOVAL
IN-4CA08-SQ-XX-FS	+16°C - +18°C	Climate Class 3 - 25°C / 60% RH	Integral	R513A	Manual/ACR ¹

¹Option.

ELECTRICAL DATA

MODEL	VOLTAGE	DUAGE	CLIDDENIT	E24H	kWh per hour (average) IP RATING	IP	MAINS		LED LIGHTING		
MODEL	VOLTAGE	PHASE	CURRENT	(kWh)		CONNECTION	CONNECTION PLUG ²	HOURS	LUMENS	COLOUR	
IN-4CA08-SQ-XX-FS	220 240 1/	Circula.	2.8 A	9.63	0.40	IP 20	3 metre, 3 core cable	10 amp, 3 pin plug	50,000	2758	Nietowal
ACR (Option)	220-240 V	Single	1.7 A	9.60	0.40					per metre	Natural

²Please advise country to change plug specification.

CAPACITY, ACCESS & CONSTRUCTION

MODEL	DISPLAY AREA	LEVELS	ACCESS FRONT	ACCESS REAR	DOOR OPENINGS (a) +16°C - +18°C	CHASSIS CONSTRUCTION
IN-4CA08-SQ-FF-FS	1.25 m ²	3 Shelves + Base	Fixed front	Sliding doors	85 per hour	Stainless 304 and mild steel
IN-4CA08-SQ-SD-FS	1.25 m ²	3 Shelves + Base	Sliding doors	Sliding doors	85 per hour	Stainless 304 and mild steel

DIMENSIONS

MODEL	H x W x D mm (Uncrated)	MASS (Uncrated)		
IN-4CA08-SQ-XX-FS	1405 x 803 x 778	163 kg		


Crated weights and dimensions vary. Please contact us for information on your shipment

Installation note:

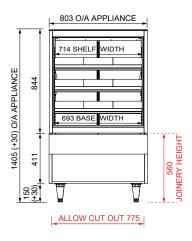
Model cutout dimensions: IN-4CA08-SO-XX-FS models require 775×755 mm benchtop cutout. Joinery height 560mm (see product manual for installation guide). When installing this cabinet next to an adjacent Inline 4000 Series refrigerated cabinet, please install an Inline 4000 Series thermal divider panel (accessory) between them.

Please contact FPG to configure this freestanding cabinet for joinery installation option.

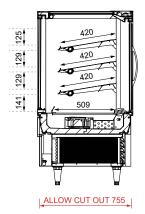
UNOBSTRUCTED AIRFLOW MUST BE MAINTAINED TO ENSURE UNIT PERFORMANCE AND MAINTAIN WARRANTY.



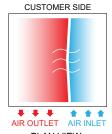
PLAN VIEW



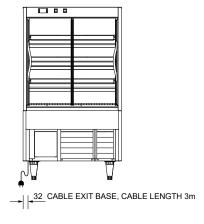
FRONT ELEVATION



SECTION VIEW



PLAN VIEW FREEFLOW AIR TECHNOLOGY



REAR ELEVATION

More information including technical data and installation guidelines is available from the Product Manual published on our website.

In line with our policy to continually develop, improve and support our products, Future Products Group Ltd reserves the right to change specifications and design without notice.



