

INLINE

4000 SERIES 800 FREESTANDING/CURVED REFRIGERATED

RANGE	INLINE 4000 SERIES				
TEMPERATURE	REFRIGERATED				
MODEL	IN-4C08-CU-FF-FS	IN-4C08-CU-SD-FS			
FRONT	CURVED/ FIXED FRONT	CURVED/ SLIDING DOORS			
INSTALLATION	FREESTANDING				
REFRIGERATION	INTEGRAL, R513A				
HEIGHT	1405mm				
WIDTH	803mm				
DEPTH	774mm				

CORE PRODUCT TEMPERATURE	+2°C – +4°C
ENVIRONMENTAL TEST CONDITIONS	CLIMATE CLASS 3 25°C / 60% RH
CABINET CLASSIFICATION	3M1

FEATURES

- High energy efficiency: 0.44 kWh per hour (average)
- Maintains an average of +2°C +4°C core product temperature at Climate Class 3 25°C/60%RH with up to 85 door openings per hour
- Smart display with double-glazed glass encased in brushed stainless steel frame

Fixed Front or Sliding Doors Refrigerated Display

- Three tiltable, height-adjustable stainless steel shelves and base are full cabinet width to support maximum display capacity
- 50,000 hour LED lighting system at 2758 lumens per metre in cabinet top and to each shelf
- Unique shelf mounted ticket strip front and rear: 30mm
- Extrusions at the top and bottom of the cabinet front only are fitted with stainless steel panels that can be replaced with branded inserts

Operational Excellence

- Sliding doors (staff side) and fixed front or sliding doors options (customer side)
- Aigh internal humidity maintains and extends shelf life
- Onstructed from stainless and mild steel with fully double-glazed, toughened safety glass for maximum energy efficiency, climate control and durability
- FPG Freeflow air ventilation at rear eliminates the need for front ventilation panels
- Fitted with adjustable 150mm legs (+30mm adjustment)



Showing: Inline 4000 Series refrigerated 800mm curved freestanding fixed front with integral refrigeration

OPTIONS & ACCESSORIES

Contact a FPG Sales Representative for our full range, including:

- Remote refrigeration with TX, EPR or Solenoid valves for connection
- Shelf trays: Toughened safety glass or mild steel. Colour and woodprint options available for steel shelf trays
- Angled base insert
- Branded decals/inserts
- Rear door or end glass mirror application
- Auto Condensate Removal (ACR)

- Adjustable 100mm legs (+25mm adjustment), lockable castors or unidirectional rollers
- · Forward-facing controls
- Chassis configured for joinery installation
- Rear deck assemblies
- Thermal divider panels
- Custom joinery solution




















INLINE

4000 SERIES 800 FREESTANDING/CURVED REFRIGERATED

REFRIGERATION DATA

MODEL	CORE PRODUCT TEMPERATURE	ENVIRONMENTAL TEST CONDITIONS	REFRIGERATION	REFRIGERANT	CONDENSATE REMOVAL
IN-4C08-CU-XX-FS	+2°C - +4°C	Climate Class 3 - 25°C / 60% RH	Integral	R513A	Manual/ACR ¹

¹Option.

ELECTRICAL DATA

MODEL	VOLTAGE	PHASE	CLIDDENIT	E24H	24H kWh per hour IP		MAINS		LED LIGHTING		
MODEL	VOLTAGE	PHASE	CURRENT	(kWh)	(average)	RATING	CONNECTION	CONNECTION PLUG ²	HOURS	LUMENS	COLOUR
IN-4C08-CU-XX-FS	220 240 1/	Give ed e	2.8 A	10.56	0.44	ID 20	2	10 2	50.000	2758	Network
ACR (Option)	220-240 V	Single	1.7 A	9.60	0.40	IP 20	3 metre, 3 core cable	10 amp, 3 pin plug	50,000	per metre	Natural

²Please advise country to change plug specification.

CAPACITY, ACCESS & CONSTRUCTION

MODEL	DISPLAY AREA	LEVELS	ACCESS FRONT	ACCESS REAR	DOOR OPENINGS	CHASSIS CONSTRUCTION
IN-4C08-CU-FF-FS	1.1 m ²	3 Shelves + Base	Fixed front	Sliding doors	85 per hour	Stainless 304 and mild steel
IN-4C08-CU-SD-FS	1.1 m ²	3 Shelves + Base	Sliding doors	Sliding doors	85 per hour	Stainless 304 and mild steel

DIMENSIONS

MODEL	H x W x D mm (Uncrated)	MASS (Uncrated)		
IN-4C08-CU-XX-FS	1405 x 803 x 774	116 kg		

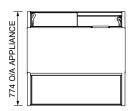
Crated weights and dimensions vary. Please contact us for information on your shipment.

Installation note:

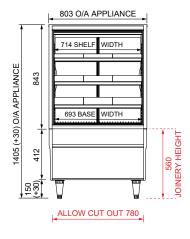
Model cutout dimensions: IN-4C08-CU-XX-FS models require 780 x 760mm benchtop cutout. Joinery height 560mm (see product manual for installation guide). When installing this cabinet next to an adjacent Inline 4000 Series refrigerated, controlled ambient or ambient cabinet, please install an Inline 4000 Series thermal divider panel (accessory) between them.

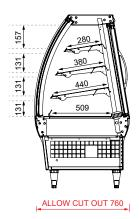
Please contact FPG to configure this freestanding cabinet for joinery installation option.

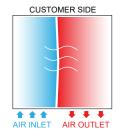
UNOBSTRUCTED AIRFLOW MUST BE MAINTAINED TO ENSURE UNIT PERFORMANCE AND MAINTAIN WARRANTY.



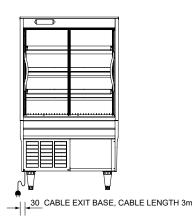
PLAN VIEW







PLAN VIEW FREEFLOW AIR TECHNOLOGY



FRONT ELEVATION SECTION VIEW REAR ELEVATION

More information including technical data and installation guidelines is available from the Product Manual published on our website.

In line with our policy to continually develop, improve and support our products, Future Products Group Ltd reserves the right to change specifications and design without notice.

Have a question? Please email us at sales@fpgworld.com or visit www.fpgworld.com for full contact details for your region.

