

INLINE

3000 SERIES 1500 IN-COUNTER/SQUARE REFRIGERATED

RANGE	INLINE 3000 SERIES			
TEMPERATURE	REFRIGERATED			
MODEL	IN-3C15-SQ-FF-IC IN-3C15-SQ-SD-IC			
FRONT	SQUARE/ FIXED FRONT	SQUARE/ SLIDING DOORS		
INSTALLATION	IN-COUNTER			
REFRIGERATION	INTEGRAL, R513A			
HEIGHT	1198mm			
WIDTH	1500mm			
DEPTH	662mm			

CORE PRODUCT TEMPERATURE	+2°C – +4°C
ENVIRONMENTAL TEST CONDITIONS	CLIMATE CLASS 3 25°C / 60% RH
CABINET CLASSIFICATION	3M1

ENERGY EFFICIENCY

N7 & AU

For Star Rating, please visit reg.energyrating.gov.au/comparator

FEATURES

- High energy efficiency: 0.31 kWh per hour (average)
- Maintains an average of +2°C +4°C core product temperature at Climate Class 3 25°C/60%RH with up to 60 door openings per hour
- Smart display with double-glazed glass finished with a black trim

Fixed Front or Sliding Doors Refrigerated Display

- Two tiltable, height-adjustable stainless steel shelves and base are full cabinet width to support maximum display capacity
- 50,000 hour LED lighting system at 2758 lumens per metre in cabinet top
- Unique shelf mounted ticket strip front and rear: 30mm

Showing: Inline 3000 Series refrigerated 1500mm square in-counter fixed front with integral refrigeration

Operational Excellence

- Sliding doors (staff side) and fixed front or sliding doors options (customer side)
- High internal humidity maintains and extends shelf life
- Constructed from stainless and mild steel with fully double-glazed, toughened safety glass for maximum energy efficiency, climate control and durability
- FPG Freeflow air ventilation at rear eliminates the need for front ventilation panels
- Designed to be installed into joinery

OPTIONS & ACCESSORIES

Contact a FPG Sales Representative for our full range, including:

- Remote refrigeration with TX, EPR or Solenoid valves for connection
- Shelf trays: Toughened safety glass or mild steel. Colour and woodprint options available for steel shelf trays
- 50,000 hour LED lighting to shelves
- Angled base insert

- · Branded decals
- Rear door or end glass mirror application
- Auto Condensate Removal (ACR)
- · Forward-facing controls
- · Thermal divider panels
- · Custom joinery solution





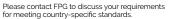














INLINE

3000 SERIES 1500 IN-COUNTER/SQUARE REFRIGERATED

REFRIGERATION DATA

MODEL	CORE PRODUCT TEMPERATURE	ENVIRONMENTAL TEST CONDITIONS	REFRIGERATION	REFRIGERANT	CONDENSATE REMOVAL
IN-3C15-SQ-XX-IC	+2°C - +4°C	Climate Class 3 - 25°C / 60% RH	Integral	R513A	Manual/ACR ¹

¹Option.

ELECTRICAL DATA

MODEL	VOLTAGE	PHASE	CURRENT	E24H kWh per hour		kWh per hour IP	MAINS		LED LIGHTING		
MODEL	VOLIAGE	PHASE	CURRENT	(kWh)	(average)	RATING	CONNECTION	CONNECTION PLUG ²	HOURS	LUMENS	COLOUR
IN-3C15-SQ-XX-IC	220 240 V	Cinala	3.7 A	7.59	0.31	ID 30	2 mastus 2 aana aabla	10 amam 2 min mlum	F0.000	2758	Notural
ACR (Option)	220-240 V	Single	1.7 A	9.60	0.40	IP 20	3 metre, 3 core cable	10 amp, 3 pin plug	50,000	per metre	Natural

²Please advise country to change plug specification.

CAPACITY, ACCESS & CONSTRUCTION

MODEL	DISPLAY AREA	LEVELS	ACCESS FRONT	ACCESS REAR	DOOR OPENINGS	CHASSIS CONSTRUCTION
IN-3C15-SQ-FF-IC	1.45 m ²	2 Shelves + Base	Fixed front	Sliding doors	60 per hour	Stainless 304 and mild steel
IN-3C15-SQ-SD-IC	1.45 m²	2 Shelves + Base	Sliding doors	Sliding doors	60 per hour	Stainless 304 and mild steel

DIMENSIONS

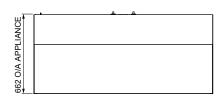
MODEL	H x W x D mm (Uncrated)	MASS (Uncrated)
IN-3C15-SQ-XX-IC	1198 x 1500 x 662	130 kg

Crated weights and dimensions vary. Please contact us for information on your shipment.

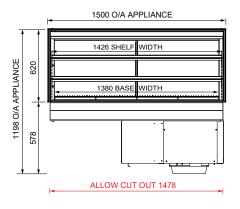
Installation note:

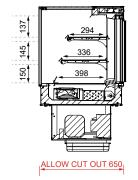
Model cutout dimensions: IN-3C15-SQ-XX-IC models require 1478 x 650mm benchtop cutout (see product manual for installation guide). When installing this cabinet next to an adjacent Inline 3000 Series refrigerated, controlled ambient or ambient cabinet, please install an Inline 3000 Series thermal divider panel (accessory) between them.

UNOBSTRUCTED AIRFLOW MUST BE MAINTAINED TO ENSURE UNIT PERFORMANCE AND MAINTAIN WARRANTY.



PLAN VIEW



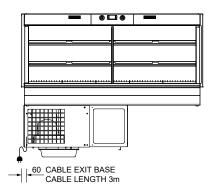


CUSTOMER SIDE

AIR OUTLET

AIR INLET

PLAN VIEW FREEFLOW AIR TECHNOLOGY



FRONT ELEVATION SECTION VIEW REAR ELEVATION

More information including technical data and installation guidelines is available from the Product Manual published on our website.

In line with our policy to continually develop, improve and support our products, Future Products Group Ltd reserves the right to change specifications and design without notice.

Have a question? Please email us at sales@fpgworld.com or visit www.fpgworld.com for full contact details for your region.



