

INLINE

3000 SERIES 900 ON-COUNTER/SQUARE **HEATED**

RANGE	INLINE 3000 SERIES			
TEMPERATURE	HEATED			
MODEL	IN-3H09-SQ-FF-OC	IN-3H09-SQ-SD-OC		
FRONT	SQUARE/ FIXED FRONT	SQUARE/ SLIDING DOORS		
INSTALLATION	ON-COUNTER			
HEIGHT	777mm			
WIDTH	900mm			
DEPTH	662mm			

TEMPERATURE RANGE	+30°C – +90°C	
RECOMMENDED CORE PRODUCT TEMPERATURE	+65°C - +80°C	
ENVIRONMENTAL TEST CONDITIONS	22°C / 65% RH	

FEATURES

- High energy efficiency: 0.6 kWh per hour (average)
- Cabinet operating temperature range +30°C +90°C Recommended core product temperature +65°C - +80°C
- Smart display with double-glazed glass finished with a black trim

Fixed Front or Sliding Doors Heated Display

- Two tiltable, height-adjustable stainless steel wire rack shelves are full cabinet width to support maximum display capacity
- 25,000 hour LED lighting system at 2758 lumens per metre in cabinet top
- Unique shelf mounted ticket strip front and rear: 30mm
- Extrusions at the bottom of the cabinet both front and rear are fitted with stainless steel panels that can be replaced with branded inserts



Showing: Inline 3000 Series heated 900mm square on-counter fixed front

Operational Excellence

- Sliding doors (staff side) and fixed front or sliding doors options (customer side)
- Constructed from stainless and mild steel with fully double-glazed, toughened safety glass for maximum energy efficiency, climate control and durability
- Low wattage density element provides even temperature distribution
- Positioned on counter top

OPTIONS & ACCESSORIES

Contact a FPG Sales Representative for our full range, including:

- Shelf trays: Toughened safety glass or mild steel. Colour and woodprint options available for steel shelf trays
- Stainless steel product trays with three sides
- Stainless steel pie chutes
- Additional shelf

- Ticket strip to base: 30mm
- 25,000 hour LED lighting to shelves
- · Branded decals/inserts
- Rear door or end glass mirror application
- · Forward-facing controls
- · Custom joinery solution



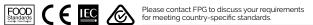














INLINE

3000 SERIES 900 ON-COUNTER/SQUARE HEATED

HEATED DATA

MODEL	TEMPERATURE RANGE	RECOMMENDED CORE PRODUCT TEMPERATURE	ENVIRONMENTAL TEST CONDITIONS	HEATING
IN-3H09-SQ-XX-OC	+30°C - +90°C	+65°C - +80°C	22°C / 65% RH	Low wattage density element

ELECTRICAL DATA

MODEL	VOLTAGE	PHASE	CLIDDENIT	E24H	l kWh per hour IP		IP MAINS		LED LIGHTING				
MODEL	VOLTAGE	PHASE	CURRENT	(kWh) (average)	(average) RATIN) (average)	/h) (average)	RATING	CONNECTION	CONNECTION PLUG ¹	HOURS	LUMENS	COLOUR
IN-3H09-SQ-XX-OC	220-240 V	Single	3.8 A	14.4	0.6	IP 20	3 metre, 3 core cable	10 amp, 3 pin plug	25,000	2758 per metre	Natural		

¹Please advise country to change plug specification.

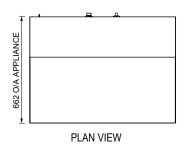
CAPACITY, ACCESS & CONSTRUCTION

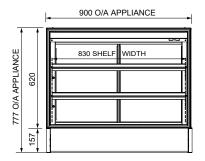
MODEL	DISPLAY AREA	LEVELS	ACCESS FRONT	ACCESS REAR	CHASSIS CONSTRUCTION
IN-3H09-SQ-FF-OC	0.5 m ²	2 Shelves	Fixed front	Sliding doors	Stainless 304 and mild steel
IN-3H09-SQ-SD-OC	0.5 m ²	2 Shelves	Sliding doors	Sliding doors	Stainless 304 and mild steel

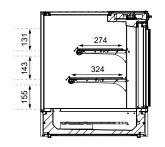
DIMENSIONS

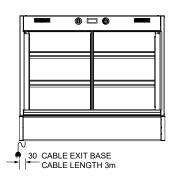
MODEL	H x W x D mm (Uncrated)	MASS (Uncrated)		
IN-3H09-SQ-XX-OC	777 x 900 x 662	- kg		

Crated weights and dimensions vary. Please contact us for information on your shipment.









FRONT ELEVATION SECTION VIEW

REAR ELEVATION

More information including technical data and installation guidelines is available from the Product Manual published on our website.

In line with our policy to continually develop, improve and support our products, Future Products Group Ltd reserves the right to change specifications and design without notice.



