

INLINE

3000 SERIES 800 FREESTANDING/CURVED HEATED

RANGE	INLINE 3000 SERIES				
TEMPERATURE	HEATED				
MODEL	IN-3H08-CU-FF-FS	IN-3H08-CU-SD-FS			
FRONT	CURVED/ FIXED FRONT	CURVED/ SLIDING DOORS			
INSTALLATION	FREESTANDING				
HEIGHT	1261mm				
WIDTH	803mm				
DEPTH	663mm				

TEMPERATURE RANGE	+30°C – +90°C	
RECOMMENDED CORE PRODUCT TEMPERATURE	+65°C – +80°C	
ENVIRONMENTAL TEST CONDITIONS	22°C / 65% RH	

FEATURES

- High energy efficiency: 0.63 kWh per hour (average)
- Cabinet operating temperature range +30°C +90°C Recommended core product temperature +65°C - +80°C
- Smart display with toughened safety glass encased in brushed stainless steel frame

Fixed Front or Sliding Doors Heated Display

- Three tiltable, height-adjustable stainless steel wire rack shelves are full cabinet width to support maximum display capacity
- 25,000 hour LED lighting system at 2758 lumens per metre in cabinet top
- Unique shelf mounted ticket strip front and rear: 30mm
- Extrusion at the top of the cabinet front only is fitted with a stainless steel panel that can be replaced with a branded insert

Showing: Inline 3000 Series heated 800mm curved freestanding fixed front

Operational Excellence

- Sliding doors (staff side) and fixed front or sliding doors options (customer side)
- Constructed from stainless and mild steel with toughened safety glass and double-glazed end panels for maximum energy efficiency, climate control and durability
- Low wattage density element provides even temperature distribution
- Fitted with adjustable 150mm legs (+30mm adjustment)

OPTIONS & ACCESSORIES

Contact a FPG Sales Representative for our full range, including:

- Shelf trays: Toughened safety glass or mild steel. Colour and woodprint options available for steel shelf trays
- Stainless steel product trays with sides
- Stainless steel pie chutes
- Additional shelf
- Ticket strip to base: 30mm
- 25,000 hour LED lighting to shelves

- · Branded decals/insert
- · Rear door or end glass mirror application
- Adjustable 100mm legs (+25mm adjustment), lockable castors or unidirectional rollers
- · Forward-facing controls
- · Rear deck assemblies
- · Custom joinery solution



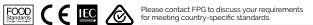














INLINE

3000 SERIES 800 FREESTANDING/CURVED HEATED

HEATED DATA

MODEL	TEMPERATURE RANGE	RECOMMENDED CORE PRODUCT TEMPERATURE	ENVIRONMENTAL TEST CONDITIONS	HEATING
IN-3H08-CU-XX-FS	+30°C - +90°C	+65°C - +80°C	22°C / 65% RH	Low wattage density element

ELECTRICAL DATA

MODEL	VOLTAGE BUAGE	PHASE	OLIDDENIT.	E24H	kWh per hour (average) IP RATING	IP	MAINS		LED LIGHTING		
MODEL	VOLTAGE	PHASE	CURRENT	(kWh)		CONNECTION	CONNECTION PLUG ¹	HOURS	LUMENS	COLOUR	
IN-3H08-CU-XX-FS	220-240 V	Single	3.9 A	15.12	0.63	IP 20	3 metre, 3 core cable	10 amp, 3 pin plug	25,000	2758 per metre	Natural

¹Please advise country to change plug specification.

CAPACITY, ACCESS & CONSTRUCTION

MODEL	DISPLAY AREA	LEVELS	ACCESS FRONT	ACCESS REAR	CHASSIS CONSTRUCTION	
IN-3H08-CU-FF-FS	0.62 m ²	3 Shelves	Fixed front	Sliding doors	Stainless 304 and mild steel	
IN-3H08-CU-SD-FS	0.62 m ²	3 Shelves	Sliding doors	Sliding doors	Stainless 304 and mild steel	

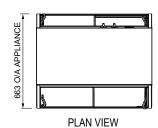
DIMENSIONS

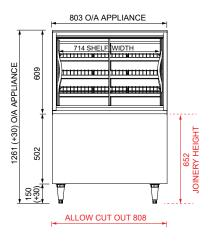
MODEL	H x W x D mm (Uncrated)	MASS (Uncrated)		
IN-3H08-CU-XX-FS	1261 x 803 x 663	- kg		

Crated weights and dimensions vary. Please contact us for information on your shipment.

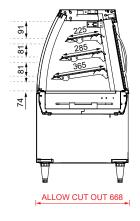
Installation note:

Model cutout dimensions: IN-3H08-CU-XX-FS models require 808 x 668mm benchtop cutout. Joinery height 652mm (see product manual for installation guide).





FRONT ELEVATION



30 CABLE EXIT BASE CABLE LENGTH 3m

SECTION VIEW

REAR ELEVATION

More information including technical data and installation guidelines is available from the Product Manual published on our website.

In line with our policy to continually develop, improve and support our products, Future Products Group Ltd reserves the right to change specifications and design without notice.





