

INLINE

3000 SERIES BAIN MARIE 1500 ON-COUNTER/CURVED **HEATED**

RANGE	INLINE 3000 SERIES BAIN MARIE			
TEMPERATURE	HEATED			
MODEL	N-3B15-CU-FF-OC			
FRONT	CURVED/FIXED FRONT			
INSTALLATION	ON-COUNTER			
HEIGHT	770mm			
WIDTH	1503mm			
DEPTH	663mm			

TEMPERATURE RANGE	+30°C – +110°C
RECOMMENDED CORE PRODUCT TEMPERATURE	+65°C - +80°C
ENVIRONMENTAL TEST CONDITIONS	22°C / 65% RH

FEATURES

- High energy efficiency: 1.3 kWh per hour (average)
- Cabinet operating temperature range •30°C •110°C Recommended core product temperature +65°C - +80°C
- Smart display with toughened safety glass encased in brushed stainless steel frame

Fixed Front Heated Display

- Fitted with halogen heat lamps, with 3000 hour warm white lighting
- Supplied with 4x 1/1 gastronorm dishes 65mm deep
- Extrusions at the top and bottom of the cabinet front only are fitted with stainless steel panels that can be replaced with branded inserts

Showing: Inline 3000 Series Bain Marie heated 1500mm curved on-counter fixed front

Operational Excellence

- Sliding doors (staff side) and fixed front (customer side)
- Constructed from stainless and mild steel with toughened safety glass and double-glazed end panels for maximum energy efficiency, climate control and durability
- Low wattage density element provides even temperature
- Dry operation well only
- Positioned on counter top

OPTIONS & ACCESSORIES

Contact a **FPG Sales Representative** for our full range, including:

- · Add a holding shelf
- Branded decals/inserts
 - Rear door or end glass mirror application
- · GN pans (various sizes)
- GN dividers
- · Forward-facing controls
- · Custom joinery solution



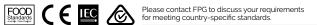














INLINE

3000 SERIES BAIN MARIE 1500 ON-COUNTER/CURVED HEATED

HEATED DATA

MODEL	TEMPERATURE RANGE	RECOMMENDED CORE PRODUCT TEMPERATURE	ENVIRONMENTAL TEST CONDITIONS	HEATING
IN-3B15-CU-FF-OC	+30°C - +110°C	+65°C – +80°C	22°C / 65% RH	Low wattage density element / 3x 100 watt linear halogen

ELECTRICAL DATA

MODEL	VOLTAGE PHASE	DUACE	CUIDDENIT	E24H	kWh per hour	IP	MAINS		HEAT LAMPS	HALOGEN LIGHTING	
MODEL		SE CURRENT	(kWh)	(average)	RATING	CONNECTION	CONNECTION PLUG ¹	HOURS		COLOUR	
IN-3B15-CU-FF-OC	220-240 V	Single	8.7 A	31.2	1.3	IP 22	3 metre, 3 core cable	10 amp, 3 pin plug	3x 100 watt linear halogen	3000	Warm white

¹Please advise country to change plug specification.

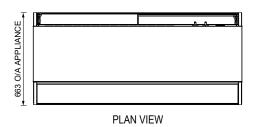
CAPACITY, ACCESS & CONSTRUCTION

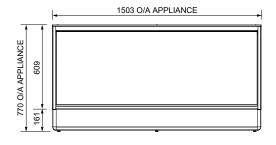
MODEL	DISPLAY AREA	NO. OF 1/1 PANS	ACCESS FRONT	ACCESS REAR	CHASSIS CONSTRUCTION
IN-3B15-CU-FF-OC	0.6 m ²	4	Fixed front	Sliding doors	Stainless 304 and mild steel

DIMENSIONS

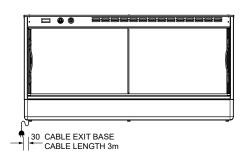
MODEL	H x W x D mm (Uncrated)	MASS (Uncrated)	
IN-3B15-CU-FF-OC	770 x 1503 x 663	122 kg	

Crated weights and dimensions vary. Please contact us for information on your shipment.









FRONT ELEVATION SECTION VIEW

REAR ELEVATION

More information including technical data and installation guidelines is available from the Product Manual published on our website.

In line with our policy to continually develop, improve and support our products, Future Products Group Ltd reserves the right to change specifications and design without notice.





