

INLINE

3000 SERIES BAIN MARIE 1200 IN-COUNTER/SQUARE **HEATED**

RANGE	INLINE 3000 SERIES BAIN MARIE				
TEMPERATURE	HEATED				
MODEL	IN-3B12-SQ-FF-IC				
FRONT	SQUARE/FIXED FRONT				
INSTALLATION	IN-COUNTER				
HEIGHT	771mm				
WIDTH	1200mm				
DEPTH	662mm				

TEMPERATURE RANGE	+30°C – +110°C
RECOMMENDED CORE PRODUCT TEMPERATURE	+65°C - +80°C
ENVIRONMENTAL TEST CONDITIONS	22°C / 65% RH

FEATURES

- High energy efficiency: 1.2 kWh per hour (average)
- Cabinet operating temperature range +30°C +110°C Recommended core product temperature +65°C - +80°C
- Smart display with double-glazed glass finished with a black trim

Fixed Front Heated Display

- Fitted with halogen heat lamps, with 3000 hour warm white lighting
- Supplied with 3x 1/1 gastronorm dishes 65mm deep

Operational Excellence

- Sliding doors (staff side) and fixed front (customer side)
- Constructed from stainless and mild steel with fully double-glazed, toughened safety glass for maximum energy efficiency, climate control and durability
- Low wattage density element provides even temperature distribution
- Dry operation well only
- Designed to be installed into joinery



Showing: Inline 3000 Series Bain Marie heated 1200mm square in-counter fixed front

OPTIONS & ACCESSORIES

Contact a FPG Sales Representative for our full range, including:

- · Add a holding shelf
- Branded decals
- Rear door or end glass mirror application
- · GN pans (various sizes)
- · GN dividers
- · Forward-facing controls
- · Custom joinery solution

















INLINE

3000 SERIES BAIN MARIE 1200 IN-COUNTER/SQUARE HEATED

HEATED DATA

MODEL	TEMPERATURE RANGE	RECOMMENDED CORE PRODUCT TEMPERATURE	ENVIRONMENTAL TEST CONDITIONS	HEATING
IN-3B12-SQ-FF-IC	+30°C - +110°C	+65°C – +80°C	22°C / 65% RH	Low wattage density element / 2x 100 watt linear halogen

ELECTRICAL DATA

MODEL	VOLTAGE PHASE	CLIDDENIT	E24H	kWh per hour	IP	MAINS		LIEATLANADO	HALOGEN LIGHTING		
MODEL		PHASE	CURRENT	(kWh)	(average)	RATING	CONNECTION	CONNECTION PLUG ¹	HEAT LAMPS	HOURS	COLOUR
IN-3B12-SQ-FF-IC	220-240 V	Single	7.8 A	28.8	1.2	IP 22	3 metre, 3 core cable	10 amp, 3 pin plug	2x 100 watt linear halogen	3000	Warm white

¹Please advise country to change plug specification.

CAPACITY, ACCESS & CONSTRUCTION

MODEL	DISPLAY AREA	NO. OF 1/1 PANS	ACCESS FRONT	ACCESS REAR	CHASSIS CONSTRUCTION
IN-3B12-SQ-FF-IC	0.45 m ²	3	Fixed front	Sliding doors	Stainless 304 and mild steel

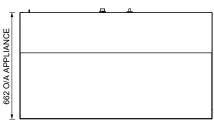
DIMENSIONS

MODEL	H x W x D mm (Uncrated)	MASS (Uncrated)		
IN-3B12-SQ-FF-IC	771 x 900 x 662	- kg		

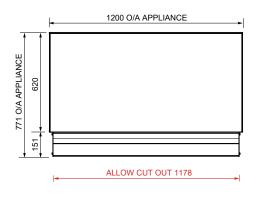
Crated weights and dimensions vary. Please contact us for information on your shipment

Installation note:

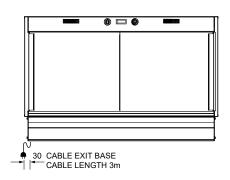
 $Model \ cutout \ dimensions: IN-3B12-SQ-FF-IC \ models \ require \ 1178 \ x \ 650mm \ bench top \ cutout \ (see product \ manual for installation \ guide).$



PLAN VIEW







FRONT ELEVATION

SECTION VIEW

REAR ELEVATION

More information including technical data and installation guidelines is available from the Product Manual published on our website.

In line with our policy to continually develop, improve and support our products, Future Products Group Ltd reserves the right to change specifications and design without notice.

