

## INLINE

### 3000 SERIES BAIN MARIE 900 IN-COUNTER/SQUARE **HEATED**

RANGE	INLINE 3000 SERIES BAIN MARIE			
TEMPERATURE	HEATED			
MODEL	IN-3B09-SQ-FF-IC			
FRONT	SQUARE/FIXED FRONT			
INSTALLATION	IN-COUNTER			
HEIGHT	771mm			
WIDTH	900mm			
DEPTH	662mm			

TEMPERATURE RANGE	+30°C - +110°C
RECOMMENDED CORE PRODUCT TEMPERATURE	+65°C - +80°C
ENVIRONMENTAL TEST CONDITIONS	22°C / 65% RH

### **FEATURES**

- High energy efficiency: 0.7 kWh per hour (average)
- Cabinet operating temperature range •30°C •110°C Recommended core product temperature +65°C - +80°C
- Smart display with double-glazed glass finished with a black trim

### **Fixed Front Heated Display**

- Fitted with halogen heat lamps, with 3000 hour warm white lighting
- Supplied with 2x 1/1 gastronorm dishes 65mm deep

### Operational Excellence

- Sliding doors (staff side) and fixed front (customer side)
- Constructed from stainless and mild steel with fully double-glazed, toughened safety glass for maximum energy efficiency, climate control and durability
- Low wattage density element provides even temperature distribution
- Dry operation well only
- Designed to be installed into joinery



Showing: Inline 3000 Series Bain Marie heated 900mm square in-counter fixed front

### **OPTIONS & ACCESSORIES**

Contact a FPG Sales Representative for our full range, including:

- · Add a holding shelf
- Branded decals
  - Rear door or end glass mirror application
- · GN pans (various sizes)
- · GN dividers
- · Forward-facing controls
- · Custom joinery solution

















## INLINE

# 3000 SERIES BAIN MARIE 900 IN-COUNTER/SQUARE HEATED

### **HEATED DATA**

MODEL	TEMPERATURE RANGE	RECOMMENDED CORE PRODUCT TEMPERATURE	ENVIRONMENTAL TEST CONDITIONS	HEATING
IN-3B09-SQ-FF-IC	+30°C - +110°C	+65°C – +80°C	22°C / 65% RH	Low wattage density element / 2x 100 watt linear halogen

### **ELECTRICAL DATA**

MODEL	VOLTAGE	PHASE	CURRENT	IACE CUIDDENIT	DI IACE CUIDDENT	SE CURRENT E2	E24H kWh per hou	. E24H	E24H kWh per hour	kWh per hour IP		kWh per hour	kWh per hour IP	MAINS		LIEATLANADO	HALOGEN LIGHTING	
MODEL	VOLIAGE	PHASE	CURRENT	(kWh)	(average)	RATING	CONNECTION	CONNECTION PLUG <sup>1</sup>	HEAT LAMPS	HOURS	COLOUR							
IN-3B09-SQ-FF-IC	220-240 V	Single	4.6 A	16.8	0.7	IP 22	3 metre, 3 core cable	10 amp, 3 pin plug	2x 100 watt linear halogen	3000	Warm white							

<sup>&</sup>lt;sup>1</sup>Please advise country to change plug specification.

### CAPACITY, ACCESS & CONSTRUCTION

MODEL	DISPLAY AREA	NO. OF 1/1 PANS	ACCESS FRONT	ACCESS REAR	CHASSIS CONSTRUCTION
IN-3B09-SQ-FF-IC	0.3 m <sup>2</sup>	2	Fixed front	Sliding doors	Stainless 304 and mild steel

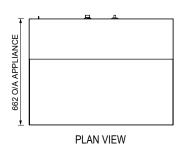
### **DIMENSIONS**


MODEL	H x W x D mm (Uncrated)	MASS (Uncrated)
IN-3B09-SQ-FF-IC	771 x 900 x 662	- kg

Crated weights and dimensions vary. Please contact us for information on your shipment

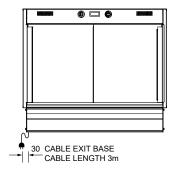
#### Installation note:

 $Model\ cutout\ dimensions:\ IN-3B09-SQ-FF-IC\ models\ require\ 878\times 650 mm\ bench top\ cutout\ (see\ product\ manual\ for\ installation\ guide).$ 





ALLOW CUT OUT 650



FRONT ELEVATION SECTION VIEW

REAR ELEVATION

More information including technical data and installation guidelines is available from the Product Manual published on our website.

In line with our policy to continually develop, improve and support our products, Future Products Group Ltd reserves the right to change specifications and design without notice.





