

INLINE

3000 SERIES BAIN MARIE 800 FREESTANDING/CURVED **HEATED**

RANGE	INLINE 3000 SERIES BAIN MARIE			
TEMPERATURE	HEATED			
MODEL	IN-3B08-CU-FF-FS			
FRONT	CURVED/FIXED FRONT			
INSTALLATION	FREESTANDING			
HEIGHT	1261mm			
WIDTH	803mm			
DEPTH	663mm			

TEMPERATURE RANGE	+30°C - +110°C	
RECOMMENDED CORE PRODUCT TEMPERATURE	+65°C - +80°C	
ENVIRONMENTAL TEST CONDITIONS	22°C / 65% RH	

FEATURES

- High energy efficiency: 0.73 kWh per hour (average)
- Cabinet operating temperature range +30°C +110°C Recommended core product temperature +65°C - +80°C
- Smart display with toughened safety glass encased in brushed stainless steel frame

Fixed Front Heated Display

- Fitted with halogen heat lamps, with 3000 hour warm white lighting
- Supplied with 2x 1/1 gastronorm dishes 65mm deep
- Extrusion at the top of the cabinet front only is fitted with a stainless steel panel that can be replaced with a branded insert

Operational Excellence

- Sliding doors (staff side) and fixed front (customer side)
- Constructed from stainless and mild steel with toughened safety glass and double-glazed end panels for maximum energy efficiency, climate control and durability
- Low wattage density element provides even temperature distribution
- Dry operation well only
- Fitted with adjustable 150mm legs (+30mm adjustment)



Showing: Inline 3000 Series Bain Marie heated 800mm curved freestanding fixed front

OPTIONS & ACCESSORIES

Contact a FPG Sales Representative for our full range, including:

- Add a holding shelf
- Branded decals/insert
- Rear door or end glass mirror application
- Adjustable 100mm legs (+25mm adjustment), lockable castors or unidirectional rollers
- · GN pans (various sizes)
- · GN dividers
- · Forward-facing controls
- · Rear deck assemblies
- · Custom joinery solution



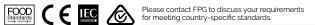














INLINE

3000 SERIES BAIN MARIE 800 FREESTANDING/CURVED HEATED

HEATED DATA

MODEL	TEMPERATURE RANGE	RECOMMENDED CORE PRODUCT TEMPERATURE	ENVIRONMENTAL TEST CONDITIONS	HEATING
IN-3B08-CU-FF-FS	+30°C - +110°C	+65°C – +80°C	22°C / 65% RH	Low wattage density element / 2x 100 watt linear halogen

ELECTRICAL DATA

MODEL	VOLTAGE	PHASE	CURRENT	E24H	kWh per hour IP		(Wh per hour IP MAINS		LIEATLANADO	HALOGEN LIGHTING	
MODEL	VOLIAGE	PHASE	CURRENT	(kWh)	(average)	RATING	CONNECTION	CONNECTION PLUG1	HEAT LAMPS	HOURS	COLOUR
IN-3B08-CU-FF-FS	220-240 V	Single	4.8 A	17.52	0.73	IP 22	3 metre, 3 core cable	10 amp, 3 pin plug	2x 100 watt linear halogen	3000	Warm white

¹Please advise country to change plug specification.

CAPACITY, ACCESS & CONSTRUCTION

MODEL	DISPLAY AREA	NO. OF 1/1 PANS	ACCESS FRONT	ACCESS REAR	CHASSIS CONSTRUCTION
IN-3B08-CU-FF-FS	0.3 m ²	2	Fixed front	Sliding doors	Stainless 304 and mild steel

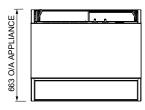
DIMENSIONS

MODEL	H x W x D mm (Uncrated)	MASS (Uncrated)
IN-3B08-CU-FF-FS	1261 x 803 x 663	- kg

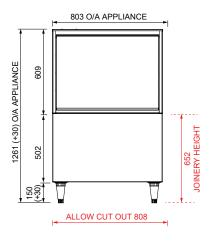
Crated weights and dimensions vary. Please contact us for information on your shipment

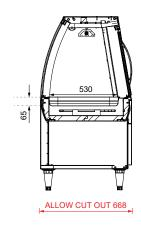
Installation note;

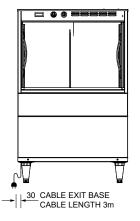
 $Model\ cutout\ dimensions: IN-3B08-CU-FF-FS\ models\ require\ 808\times 668mm\ bench top\ cutout.\ Joinery\ height\ 652mm\ (see\ product\ manual\ for\ installation\ guide).$



PLAN VIEW







FRONT ELEVATION SECTION VIEW

REAR ELEVATION

More information including technical data and installation guidelines is available from the Product Manual published on our website.

In line with our policy to continually develop, improve and support our products, Future Products Group Ltd reserves the right to change specifications and design without notice.





