

INLINE

3000 SERIES 800 ON-COUNTER/CURVED **AMBIENT**

RANGE	INLINE 3000 SERIES			
TEMPERATURE	AMBIENT			
MODEL	IN-3A08-CU-FF-OC IN-3A08-CU-SD-OC			
FRONT	CURVED/ FIXED FRONT CURVED/ SLIDING DOOR			
INSTALLATION	ON-COUNTER			
HEIGHT	770mm			
WIDTH	803mm			
DEPTH	663mm			

CORE PRODUCT TEMPERATURE	AMBIENT
--------------------------	---------

FEATURES

- High energy efficiency: 0.03 kWh per hour (average)
- Cabinet operating at ambient temperature
- Smart display with toughened safety glass encased in brushed stainless steel frame

Fixed Front or Sliding Doors Ambient Display

- Three tiltable, height-adjustable stainless steel shelves and base are full cabinet width to support maximum display capacity
- 50,000 hour LED lighting system at 2758 lumens per metre in cabinet top
- Unique shelf mounted ticket strip front and rear: 30mm
- Extrusions at the top and bottom of the cabinet front only are fitted with stainless steel panels that can be replaced with branded inserts

Showing: Inline 3000 Series ambient 800mm curved on-counter fixed front

Operational Excellence

- Sliding doors (staff side) and fixed front or sliding doors options (customer side)
- Constructed from stainless and mild steel for durability with toughened safety glass and double-glazed end panels
- Fan assisted air circulation to mitigate heat build-up
- Positioned on counter top

OPTIONS & ACCESSORIES

Contact a FPG Sales Representative for our full range, including:

- Shelf trays: Toughened safety glass or mild steel. Colour and woodprint options available for steel shelf trays
- 50,000 hour LED lighting to shelves
- Angled base insert
- · Branded decals/inserts
- · Rear door or end glass mirror application
- · Forward-facing controls
- · Thermal divider panels
- · Custom joinery solution















INLINE

3000 SERIES 800 ON-COUNTER/CURVED AMBIENT

AMBIENT DATA

MODEL	CORE PRODUCT TEMPERATURE
IN-3A08-CU-XX-OC	Ambient

ELECTRICAL DATA

MODEL	VOLTAGE	PHASE	CURRENT	E24H	kWh per hour (average) IP RATING	MAINS		LED LIGHTING			
MODEL	VOLTAGE	PHASE	CORRENT	(kWh)		CONNECTION	CONNECTION PLUG1	HOURS	LUMENS	COLOUR	
IN-3A08-CU-XX-OC	220-240 V	Single	0.15 A	0.72	0.03	IP 20	3 metre, 3 core cable	10 amp, 3 pin plug	50,000	2758 per metre	Natural

¹Please advise country to change plug specification.

CAPACITY, ACCESS & CONSTRUCTION

MODEL	DISPLAY AREA	LEVELS	ACCESS FRONT	ACCESS REAR	CHASSIS CONSTRUCTION
IN-3A08-CU-FF-OC	1.0 m ²	3 Shelves + Base	Fixed front	Sliding doors	Stainless 304 and mild steel
IN-3A08-CU-SD-OC	1.0 m ²	3 Shelves + Base	Sliding doors	Sliding doors	Stainless 304 and mild steel

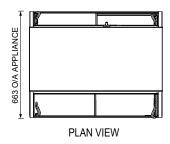
DIMENSIONS

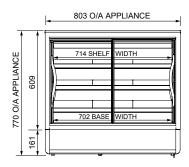
MODEL	H x W x D mm (Uncrated)	MASS (Uncrated)	
IN-3A08-CU-XX-OC	770 x 803 x 663	- kg	

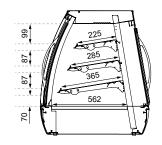
Crated weights and dimensions vary. Please contact us for information on your shipment.

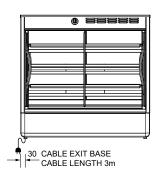
Installation note;

When installing this cabinet next to an adjacent Inline 3000 Series refrigerated cabinet, please install an Inline 3000 Series thermal divider panel (accessory) between them.









FRONT ELEVATION SECTION VIEW

REAR ELEVATION

More information including technical data and installation guidelines is available from the Product Manual published on our website.

In line with our policy to continually develop, improve and support our products, Future Products Group Ltd reserves the right to change specifications and design without notice.

Have a question? Please email us at sales@fpgworld.com or visit www.fpgworld.com for full contact details for your region.



