

### INLINE

### 3000 SERIES BAIN MARIE 1500 ON-COUNTER/SQUARE **HEATED**

RANGE	INLINE 3000 SERIES BAIN MARIE			
TEMPERATURE	HEATED			
MODEL	IN-3B15-SQ-FF-OC			
FRONT	SQUARE/FIXED FRONT			
INSTALLATION	ON-COUNTER			
HEIGHT	777mm			
WIDTH	1500mm			
DEPTH	662mm			

TEMPERATURE RANGE	+30°C – +110°C
RECOMMENDED CORE PRODUCT TEMPERATURE	+65°C - +80°C
ENVIRONMENTAL TEST CONDITIONS	22°C / 65% RH

### **FEATURES**

- High energy efficiency: 1.33 kWh per hour (average)
- Cabinet operating temperature range +30°C +110°C Recommended core product temperature +65°C - +80°C
- Smart display with double-glazed glass finished with a black trim

### **Fixed Front Heated Display**

- Fitted with halogen heat lamps, with 3000 hour warm white lighting
- Supplied with 4x 1/1 gastronorm dishes 65mm deep
- Extrusions at the bottom of the cabinet both front and rear are fitted with stainless steel panels that can be replaced with branded inserts



Showing: Inline 3000 Series Bain Marie heated 1500mm square on-counter fixed front

### Operational Excellence

- Sliding doors (staff side) and fixed front (customer side)
- Constructed from stainless and mild steel with fully double-glazed, toughened safety glass for maximum energy efficiency, climate control and durability
- Low-wattage, high-density element provides even temperature distribution
- Dry operation well only
- Positioned on counter top

### **OPTIONS & ACCESSORIES**

Contact a FPG Sales Representative for our full range, including:

- · Add a holding shelf
- Branded decals/inserts
- · GN dividers
- Rear door or end glass mirror application
- · Forward-facing controls
- · Custom joinery solution

· GN pans (various sizes)



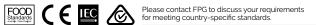














## INLINE

# 3000 SERIES BAIN MARIE 1500 ON-COUNTER/SQUARE HEATED

#### **HEATED DATA**

MODEL	TEMPERATURE RANGE	RECOMMENDED CORE PRODUCT TEMPERATURE	ENVIRONMENTAL TEST CONDITIONS	HEATING
IN-3B15-SQ-FF-OC	+30°C - +110°C	+65°C - +80°C	22°C / 65% RH	Low-wattage, high-density element / 3x 100 watt linear halogen

### **ELECTRICAL DATA**

MODEL	VOLTAGE	PHASE	CURRENT	E24H	kWh per hour	kWh per hour IP MA				HALOGEN	EN LIGHTING	
MODEL	VOLIAGE	PHASE	CURRENT	(kWh)	(average)	RATING	CONNECTION	CONNECTION PLUG <sup>1</sup>	HEAT LAMPS	HOURS	COLOUR	
IN-3B15-SQ-FF-OC	220-240 V	Single	8.7 A	32.0	1.33	IP 22	3 metre, 3 core cable	10 amp, 3 pin plug	3x 100 watt linear halogen	3000	Warm white	

<sup>&</sup>lt;sup>1</sup>Please advise country to change plug specification.

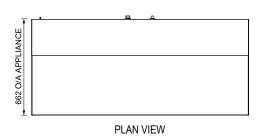
### CAPACITY, ACCESS & CONSTRUCTION


MODEL	DISPLAY AREA	NO. OF 1/1 PANS	ACCESS FRONT	ACCESS REAR	CHASSIS CONSTRUCTION
IN-3B15-SQ-FF-OC	0.6 m <sup>2</sup>	4	Fixed front	Sliding doors	Stainless 304 and mild steel

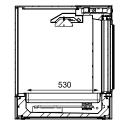
### **DIMENSIONS**

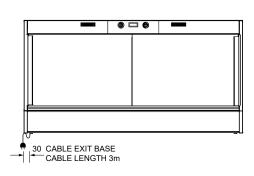
MODEL	H x W x D mm (Uncrated)	MASS (Uncrated)		
IN-3B15-SQ-FF-OC	777 x 1500 x 662	- kg		

Crated weights and dimensions vary. Please contact us for information on your shipment.









FRONT ELEVATION SECTION VIEW REAR ELEVATION

More information including technical data and installation guidelines is available from the Product Manual published on our website.

In line with our policy to continually develop, improve and support our products, Future Products Group Ltd reserves the right to change specifications and design without notice.

