

CUSTOM

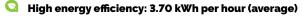
WOOLWORTHS 1800 VISAIR OPEN FRONT HEATED

STANDARD HEIGHT/2 SHELF LEVELS/SQUARE END PANELS STAINLESS STEEL CRASH RAIL/REAR DOORS

MODEL	IL-H-WW-VA18-B008-00
RANGE	VISAIR UPRIGHT
INSTALLATION	FREESTANDING/ROLLERS
FRONT	OPEN FRONT
TEMPERATURE	HEATED
HEIGHT	1474mm
WIDTH	1819mm
DEPTH	763mm

TEMPERATURE RANGE	+30°C – +85°C
RECOMMENDED CORE PRODUCT TEMPERATURE	> 65°C
ENVIRONMENTAL TEST CONDITIONS	22°C / 65% RH

FEATURES



Consistently maintains hot product >+65°C

- Constructed from stainless steel with powdercoated black exterior and insulated solid side panels
- Interior finish: polished stainless steel to achieve a mirrored effect to each side
- Rear glass doors to allow easy stock rotation

Open Front Heated Display

- 3 full-width display levels: 2 fixed **IWave** quartz infrared shelf levels and a heated base
 - Each shelf level is fitted two shelves with each shelf accommodating three split trays, ticketing insert 30mm (height), with caution decal applied
- · Each IWave shelf is brushed stainless steel
- Pluggable 25,000 hour LED lighting at the cabinet top and each shelf

Showing: Woolworths Australia 1800mm, Visair Open Front, Heated, Standard Height, 2 Shelf Levels, Square End Panels, Stainless Steel Crash Rail, Rear Doors



Operational Excellence

- SPG **IWave** heating technology uses low wattage quartz infrared elements complemented with a heating coil in the base for even temperature distribution and extended shelf life
- Engineered with a Dixel XR35 electronic controller to help maintain high efficiency
- Fitted with Silcotrac PSP to support connection to Woolworths' central monitoring system
- Fitted with stainless steel protective crash rail at base front
- Designed to be freestanding
- Fitted with unidirectional rollers and stabilisers
- Fitted with "Clean Out On/Off" switch















CUSTOM

WOOLWORTHS 1800 VISAIR OPEN FRONT HEATED

STANDARD HEIGHT/2 SHELF LEVELS/SQUARE END PANELS STAINLESS STEEL CRASH RAIL/REAR DOORS

HEATED DATA

MODEL	TEMPERATURE RANGE	RECOMMENDED CORE PRODUCT TEMPERATURE	ENVIRONMENTAL TEST CONDITIONS	IWAVE HEATING
IL-H-WW-VA18-B008-00	+30°C - +85°C	> +65°C	22°C / 65% RH	Low wattage infrared quartz elements

ELECTRICAL DATA

MODEL	VOLTAGE BUAG	DUACE	HASE CURRENT ¹	E24H ² kW	kWh per hour	kWh per hour kWh per hour	MAINS		LED LIGHTING				
MODEL	VOLTAGE	PHASE	CURRENT	(kWh)	average	average	average	per m²	CONNECTION	CONNECTION PLUG	HOURS	LUMENS	COLOUR
IL-H-WW-VA18-B008-00	220-240 V	Single	20.4 A	88.91	3.70	1.68	Fixed wiring ³	N/A	25,000	2758 per metre	Natural		

¹Current is the maximum potential current draw at 240v with +5% element tolerance.

CAPACITY, ACCESS & CONSTRUCTION

MODEL	DISPLAY AREA	LEVELS	ACCESS FRONT	ACCESS REAR	CHASSIS CONSTRUCTION	IP RATING
IL-H-WW-VA18-B008-00	2.20 m ²	2 Shelves + Base	Open front	2 Swing doors	Stainless 304 and mild steel	IP 22

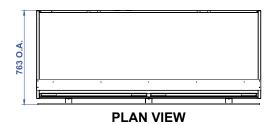
DIMENSIONS

MODEL	H x W x D mm (Uncrated)	MASS (Uncrated)
IL-H-WW-VA18-B008-00	1474 x 1819 x 763	330 kg

Crated weights and dimensions vary. Please contact us for information on your shipment.

Installation note:

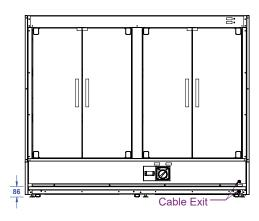
Unobstructed airflow must be maintained to ensure unit performance and maintain warranty



1819 855 Shelf Width 285 Tray

FRONT ELEVATION

99L 421 60 495 713 50 SECTION



REAR ELEVATION

More information including technical data and installation guidelines is available from the Product Manual.

In line with our policy to continually develop, improve and support our products, Future Products Group Ltd reserves the right to change specifications and design without notice.

Have a question? Please email us at **sales@fpgworld.com** or visit **www.fpgworld.com** for full contact details for your region.



²Nominal power consumption per 24h. i.e: 230V at 0% energy tolerance.

³Please see manual for more information.